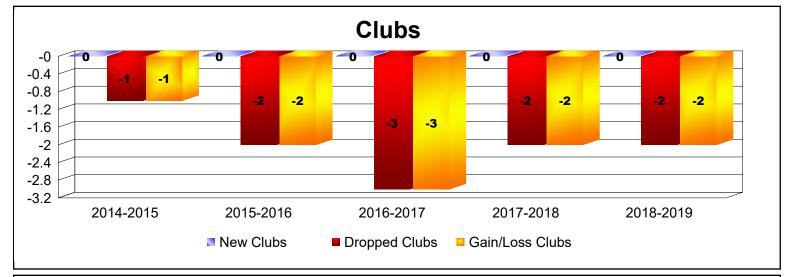
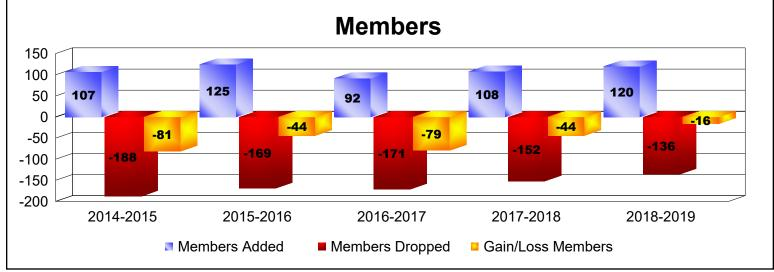
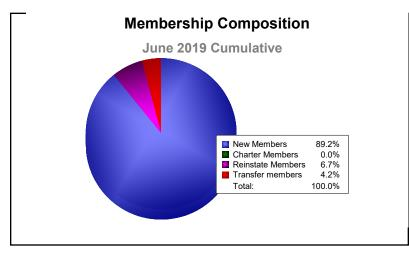
District 25 D

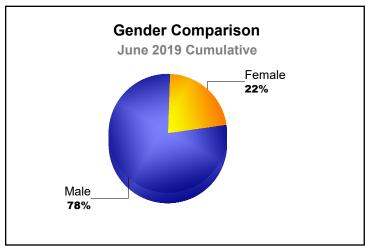
As of June 2019 Cumulative

Year	New Clubs	Dropped Clubs	Gain/ Loss Clubs	New Members	Charter Members	Reinstate Members	Transfer Members	Total Member Added	Total Members Dropped	Gain/ Loss Members
2014-2015	0	-1	-1	94	0	9	4	107	-188	-81
2015-2016	0	-2	-2	115	2	6	2	125	-169	-44
2016-2017	0	-3	-3	82	1	6	3	92	-171	-79
2017-2018	0	-2	-2	101	0	3	4	108	-152	-44
2018-2019	0	-2	-2	107	0	8	5	120	-136	-16
Average	0	-2	-2	100	1	6	4	110	-163	-53









MBR0065 Page 1 of 1 10/23/2019 1:29:16PM